

# Lunapark





# Corporate

KILIC LUNAPARK which was founded in 1965 and we have continued the amusement park operation in the busiest and most important region of Eskisehir since 1976.

Today, while continuing to operate amusement parks, we continue to provide design and manufacturing services in our factory on a total area of 5000 m<sup>2</sup> including 1,500 m<sup>2</sup> closed area which we have established in Eskisehir Industrial Zone.
























### Ferris Wheel

#### MAJOR RIDES









Get ready for discovering the city from an amazing view! An unforgetable adventure trough stars is waiting for you with Ferris Wheel.

#### Technical Details

Construction: Park Model: Park Model: Park ModelHeight: 33 Meters: 24 Meters: 19 MetersWidth: 17 Meters: 10 Meters: 8 MetersLenght: 22 Meters: 18 Meters: 14 Meters

**Capacity** : 24 Cars - 96 Pass. : 20 Cars - 80 Pass. : 14 Cars - 56 Pass. **Drive Power** : 22 Kw-220/380V : 22 Kw-220/380V : 16 Kw-220/380V

**Light Power** : 5 Kw : 3 Kw : 1 Kw **Weight** : 75 Tons : 55 Tons : 32 Tons

### Crazy Dance

#### MAJOR RIDES









It is designed for people who can't live without music and love dancing. One of the amusement park classics Crazy Dance is also one of the most glamourous amusement rides.

#### Technical Details

**Construction** : Park or Trailor Model

Height : 6,5 Meters
Width : 16 Meters
Lenght : 18 Meters

**Capacity** : 16 Cars - 32 Passengers **Drive Power** : 99 Kw - 220/380 V

**Light Power** : 5 KW **Weight** : 32 Tons

### Pirate Ship

#### **Major Rides**









One of the fastest and scariest amusement rides of the amusement parks Pirate Ship, frightens the candidates, flies the riders and recalls the users.

Technical Details Construction : Park Model
Height : 12 Meters
Width : 8 Meters
Lenght : 15 Meters

**Capacity** : 32 Passengers **Drive Power** : 26 Kw - 220/380V

**Light Power** : 1 Kw **Weight** : 16 Tons

# Discovery

### **Major Rides**









If you trust your energy and adventurous side of yours, why don't you try Discovery? An amusement experience which challenges the gravity.

Technical Details Construction : Park Model
Height : 14 Meters
Width : 16 Meters
Lenght : 18 Meters


**Capacity** : 24 Seats - 24 Passengers

**Drive Power** : 110 Kw - 220/380 V

**Light Power** : 2 Kw **Weight** : 26 Tons

### Ranger

#### MAJOR RIDES









Looking the earth from a different angle is a bravery effort! Ranger is taking you an unforgetable journey trough sky. Lets do this!

Technical Details **Construction**: Park or Trailor Model

Height : 18 Meters
Width : 7 Meters
Lenght : 16 Meters

Capacity : 32 Seats - 32 Passengers

**Drive Power** : 75 Kw - 220/380 V

**Light Power**: 5 KW **Weight**: 30 Tons

# Octopus

#### MAJOR RIDES







A magnificent sea monster with eight arms is taking you for an unforgetable journey. Hold on tight and enjoy the sparkling adventure.

Technical Details Construction : Park Model

**Dimension** : 17 x 18 x H 5.6 Meters **Capacity** : 20 Cars - 40 Passengers

Drive Power: 130 KWPower: 22 KWWeight: 27 Ton

### Auto Scooter

#### FAMILY RIDES









An amusement experience without all of the traffic rules. Get ready for savouring the joyful driving. You'll feel the wind on your face.

Technical Details Construction: Park ModelHeight: 4,2 MetersWidth: 12 MetersLenght: 22 Meters

Capacity : 15 Cars - 30 Passengers

**Motive Power** : 15 Kw - 220/380 V

Light Power : 2 Kw - 220 V

Weight : 25 Tons



#### FAMILY RIDES







The best choice of the families who want to live an extraordinary adventure on the legendary monster's back. The amusement parks turns into a fairy tail with Dragon.

Technical Details Construction : Park Model
Height : 5,5 Meters
Width : 31 Meters
Lenght : 12,66 Meters
Rail Lenght : 145 Meters

**Capacity** : 6 Cars - 24 Passengers

Drive Power : 50 Kw Light Power : 1 Kw Weight : 16 Tons

### Runaway Train

#### FAMILY RIDES







Little adventure-loving ones will become fans of Runaway Train One tour will never be enough. There are always second tour is waiting for them.

Technical Details Construction: Park Model / Tralier Model

Height : 3,5 Meters
Width : 8 Meters
Lenght : 17 Meters
Rail Lenght : 37 Meters

**Capacity** : 5 Cars - 18 Passengers

**Drive Power** :15 Kw - 220/380 V - 50/60 Hz

**Light Power** : 1 Kw - 220 V **Weight** : 5 Tons

### Shark Trip

#### FAMILY RIDES









Shark Trip is for the ones who are seeking a family size adventure! Buckle up, hold ooon tight, and get ready for a breathtaking journey.

Technical Details Construction : Park Model
Height : 5,5 Meters
Width : 12 Meters
Lenght : 20 Meters
Rail Lenght : 99 Meters

**Capacity** : 5 Cars - 20 Passengers **Drive Power** : 36 Kw - 220/380 V

**Light Power** : 4,5 KW **Weight** : 13 Tons

### Samba Baloon

#### FAMILY RIDES









Come on! It's Samba time... The ones who love dancing and baloons will fall in love with this amusement ride. A sparkling and breathtaking amusement is waiting for you.

Technical Details Construction : Park or Trailor Model

Height : 5 Meters

Diameter : 8,5 Meters

**Capacity** : 8 Balloons - 32 Passengers

**Drive Power** : 6 Kw - 220/380 V

**Light Power** : 7 KW **Weight** : 5 Tons

### Drop Tower

#### FAMILY RIDES







We are inviting the ones who are wondering about how to be an astronaut. An exploit on stratosphere full of adrenaline and only for the bravest ones...

#### Technical Details

Construction : Park Model
Height : 18 Meters
Diameter : 6 Meters

Capacity : 12 Seats & 12 Passengers

**Drive Power** : 36 Kw - 220/380 V

**Light Power** : 2 KW **Weight** : 14 Tons

# Spin Goaster

#### FAMILY RIDES







The World is spinning, what about you?
Spin Coaster offers a marvelous amusement experience by both turning around itself and by running on the railway.

Technical Details **Construction** : Park Model **Dimension** : 13 x 32 Meters

**Capacity** : 5 Cars - 20 Passengers **Drive Power** : 9KW - 220/380 V

**Lighting Power**: 4 KW - 220 V - 50/60 Hz

Weight : 15 Ton

### Merry Go Round

#### KIDDIE RIDES









An amusement classic which is already exist on our memories...

Marry Go Round which makes everyone excited and entertained at the very first sight is now much more beautiful...

Technical Details **Construction** : Park Model **Diameter** : 7,5 Meters

Capacity : 12 Horses, 2 Cars & 16 Passengers

Drive Power : 9 Kw - 220/380V Light Power : 1 Kw - 220V Weight : 4 Tons Construction: Park Model Height: 5,8 Meters
Diameter: 10 Meters

**Capacity**: 32 Figures = 18 big horses, 10 small horses(moving), 2 winter squashes (for 6 people), 2 Saint Nicolases(for 8 people) -

Totally: 40 Passengers

 Drive Power
 : 3 KW - 220/380 V

 Light Power
 : 2 KW - 220 V

 Weight
 : 6 Tons

# Mini Discovery

#### KIDDIE RIDES









A breathtaking amusement which loved by little ones. A colorful, speedy and cool amusement ride: Mini Discovery.

Technical Details Construction : Park ModelHeight : 7 MetersWidth : 7 MetersLenght : 8 Meters

**Capacity** : 8 Seats - 8 Passengers **Drive Power** : 30 Kw - 220/380 V

**Light Power** : 2 Kw - 220 V

Speed: 15 Rpm



#### KIDDIE RIDES









An exciting journey on the edge of imagination with flying kangaroo. A safe and amusing trip for curious little ones.

Technical Details Construction: Park ModelHeight: 4 MetersDiameter: 8 Meters

**Capacity** : 6 Figures - 12 Passengers

**Drive Power** : 5,5 Kw - 220/380 V

**Light Power** : 1 Kw **Weight** : 4 Tons

# Tumper Dog

#### KIDDIE RIDES









A toy which will be admired by animal lover kids. A funny, sweet and flying trip on the top of the little puppies...

Technical Details Construction : Park Model
Height : 4 Meters
Diameter : 8,5 Meters

**Capacity** : 6 Dogs & 12 Passengers

**Drive Power** : 3 Kw - 220/380V

**Light Power** : 2 KW **Weight** : 4 Tons

# Mini Pirate Ship

#### KIDDIE RIDES







An exciting journey for future sailors... A sparkling and magnificient amusement ride which will be loved by kids.

Technical Details Construction: Park ModelHeight: 4 MetersWidth: 4 MetersLenght: 7 Meters

**Capacity** : 12 Passengers **Drive Power** : 1,5 Kw - 220/380V

**Light Power** : 1 Kw **Weight** : 1 Tons

### Horse Train

#### KIDDIE RIDES







A tough and entertaining journey on Wild West is waiting for courageous little ones. A story which is on the horses and full of adventures.

Technical Details Construction : Park Model
Width : 8 Meters
Lenght : 18 Meters

**Capacity** : 6 Figures & 12 Passengers

**Drive Power** : 1 Kw - 220/380V

**Light Power** :1 Kw **Weight** :1 Tons

### Mini Wheel

#### KIDDIE RIDES







Little ones will make their first journey headed to the sky. Perfect for seeing the World from a different view, entertaining the wind and a having a little excitement.

Technical Details Construction : Park Model
Width : 3 Meters
Height : 6 Meters
Lenght : 6 Meters

**Capacity** : 5 Gondols & 20 Passengers

**Drive Power** : 3 Kw - 220/380 V

**Light Power** : 1 KW **Weight** : 1 Tons

### Mini Ballerina

#### KIDDIE RIDES









A dazzling amusement... With its sparkling design Mini Ballerina is ready for being a center of attaction of both little ones' and grown ones'..

Technical Details **Construction**: Park Model **Diameter**: 7 Meters

Capacity : 16 Cabins & 32 Passengers

**Drive Power** : 3 Kw - 220/380V

**Light Power** : 1 Kw **Weight** : 1 Tons

# Mini Octopus

#### KIDDIE RIDES









This octopus has gotten out of from the ocean! A joyful experience with little octopus.

Technical Details Construction: Park ModelHeight: 4 MetersDiameter: 9 Meters

**Capacity** : 6 Figures & 24 Passengers

**Drive Power** : 3 Kw - 220/380V

**Light Power** : 1 KW **Weight** : 3 Tons

### Secolin

#### KIDDIE RIDES







A dizzying adventure with a centered spinning. Little ones' feet will be float trough the air.

Technical Details **Construction** : Park Model **Height** : 4 Meters

**Diameter** : 7 Meters

Capacity : 16 Seats & 16 Passengers

**Drive Power** : 2 Kw - 220/380V

**Light Power** :1 KW **Weight** :2 Tons

### Teacup

#### KIDDIE RIDES









You are invited for an amazing tea party! A joyful and sparkling amusement.

Technical Details Construction: Park ModelHeight: 3 MetersDiameter: 6 Meters

**Capacity** : 6 Cups & 18 Passengers **Drive Power** : 3,75 Kw - 220/380V

**Light Power** 1 Kw **Weight** 2 Tons

### Certificates

#### All of our rides have **( €** Certification



CERTIFICATE

Ulusiane a nais
Biolgaelandistrine

RIAN JAN ANN YETEL TUN 1911.

TO 180 ANN ANN YETEL TUN 1911.

TO 180 ANN ANN YETEL TUN 1911.

TO 180 ANN ANN YETEL TUN 1911.

TO 280 ANN ANN YETEL TUN 1911.

TO 280 ANN ANN YETEL TUN 1911.

A PROPERTY Allocation and Complaints Management Systems

(ISO 10002-2015)

Administration of Selection and Complaints Management Systems

(ISO 10002-2015)

Administration and Complaints Management Systems

Administration and Complaints Management Sy

ISO 9001

ISO 10002






ISO 10021 ISO 45001























### AMUSEMENT RIDES MANUFACTURER

info@kiliclunapark.com.tr

+90 222 236 83 63

Organize Sanayi Bölgesi 9.Cadde No:27 ESKİSEHİR / TURKEY



kiliclunapark.com.tr